

Avaya Unified Communication Solution

DTC Migration

San Francisco State University Administration & Finance

Agenda

- Migration from Legacy NEC Systems
- Avaya J-series Internet Protocol (IP) Phones
- Avaya Softphone IX Workplace
- Avaya IX Messaging and User Portal
- 911 Service in Avaya UC System
- New Prices and Charges
- Q&A

Migration for Legacy NEC System

Goal: (1) Migrate DTC users to Avaya (2) Keep the initial setup/features similar to the ones in NEC

Hard phone options:

- Polycom and NEC voice over IP (VoIP) phone will be replaced with an Avaya J139 IP phone
- NEC VoIP phone with 2 or more lines will be replaced with an Avaya J179 IP phone

Soft phone option:

 Avaya IX Workplace Softphone - issued to users with SFSU email, and SFSU-issued PC/laptops/mobile devices

DTC facility tenants will be migrated all at once on a mutually agreed upon date

Avaya J-series IP Phones



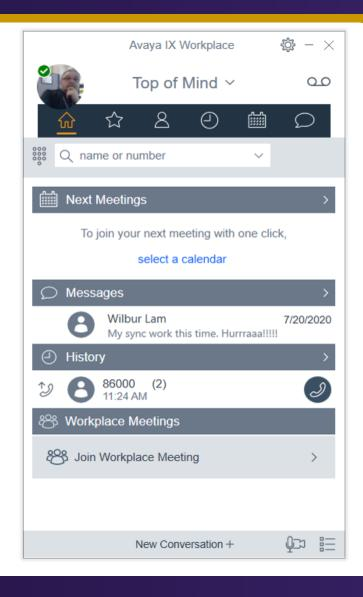
AVAYA J 139 IP Phone 4-button standard set single line

Avaya J-series IP Phones



AVAYA J 179 IP Phone 8 button advanced set multi line

Avaya IX Workplace Softphone



Avaya IX Workplace

The softphone has all the same features as a desk phone with additional capabilities:

- Video station-to-station calls
- Outlook calendar synchronization
- Directory contact search
- Instant Messaging

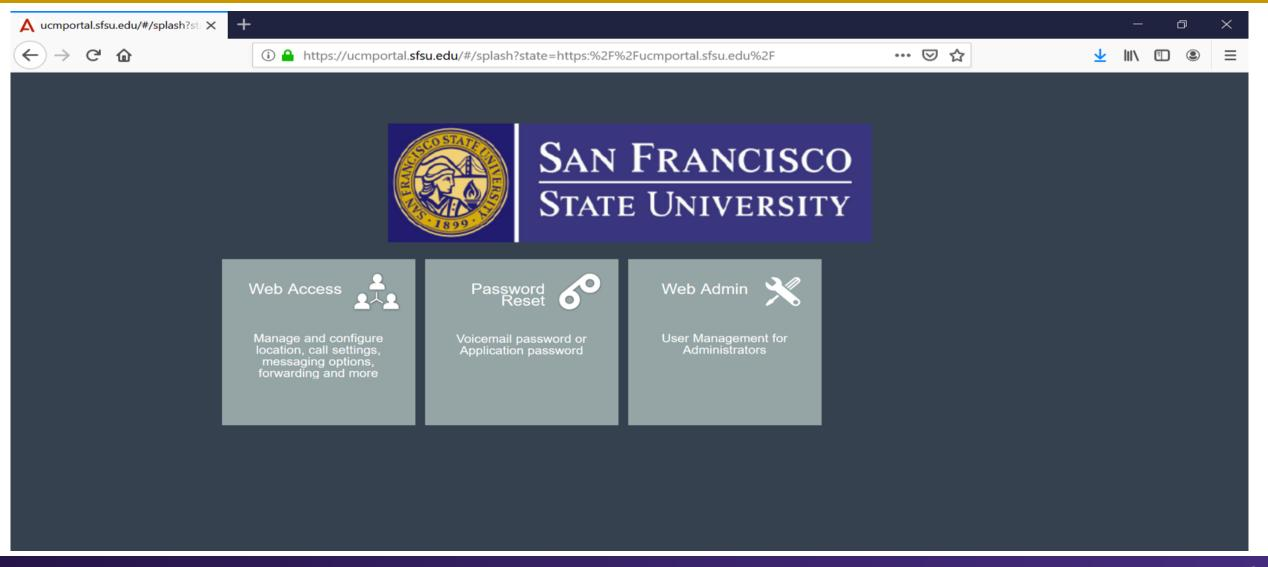
Avaya IX Messaging and User Portal

Avaya IX Messaging

- Voicemail and email are integrated
 - Voicemail will be sent as audio file attachment of via email
- Avaya voicemail messages can be accessed
 - Via email (listen to attachment)
 - Press "Message"
 button on the phone or call (415) 817-4400 from off campus
 - All devices will synchronize automatically once a message is received/read
 - User Portal https://ucmportal.sfsu.edu

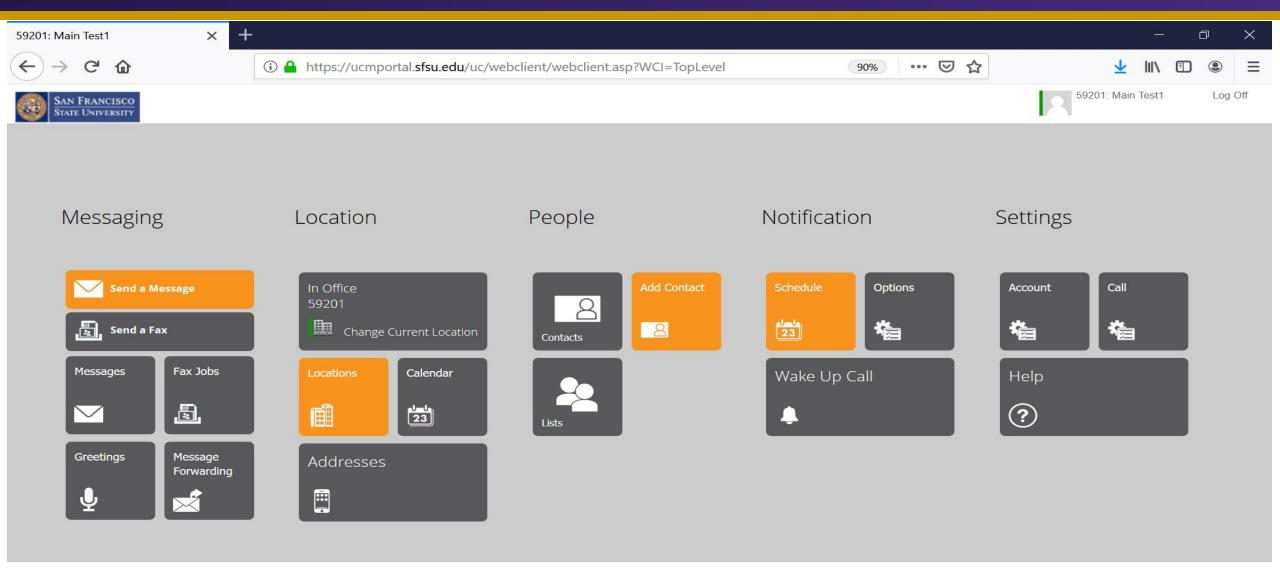
Note: during the migration, access NEC voicemail by calling (415) 338-6000

Administration & Finance



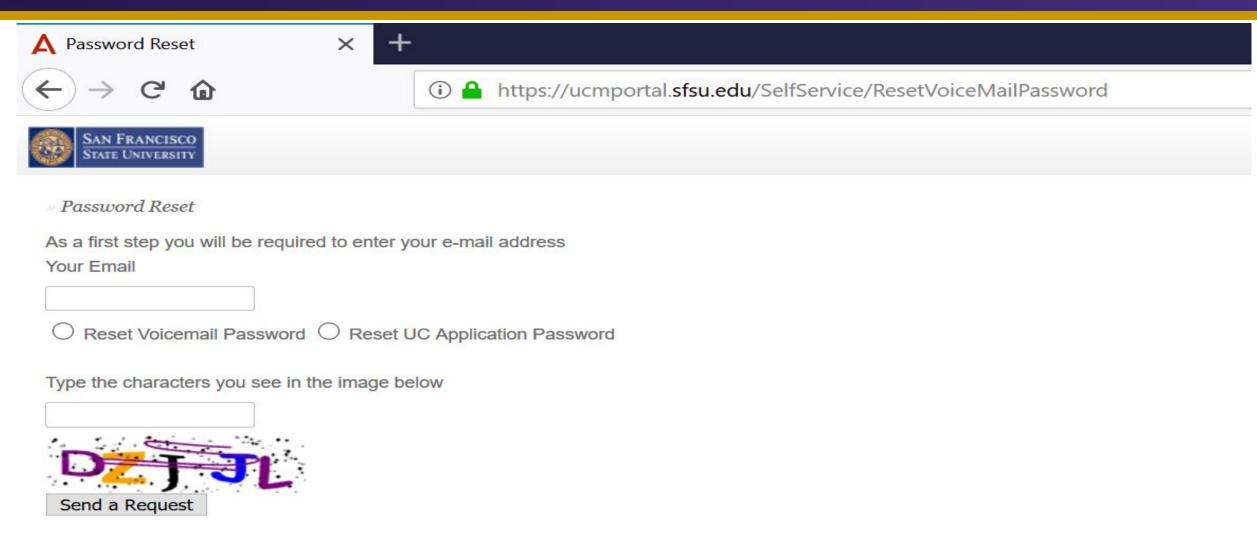
Avaya IX Messaging User Portal (continued)

San Francisco State Administration & Finance



San Francisco State Administration & Finance

Avaya IX Messaging User Portal (continued)



911 Service

The DTC campus migration to the Avaya UC System is only for existing Primary Rate Interface (PRI) service. There will not be immediate changes to 911 service.

Changes to physical phone locations will remain manual, and will not be immediately updated in the Emergency Location database.

Disclaimer:

Softphone users who travel or work from home should be aware that a 911 call from a laptop will be routed to SFPD Public Safety Answering Point (PSAP) Call Center and will show the DTC address – not your current location.

Administration & Finance

New Prices and Charges & New Labor Rate

Pricing for Avaya Equipment and Licensing* and New UC Monthly Recurring Charges (MRC) Cost

	Avaya J139 4-button standard set single line	ladvanced set	Avaya J179 8-button advanced set w/ expansion module	L computer or	Fax/ Modem Extension	Virtual Extension	Voicemail
UC MRC	\$8.13	\$8.13	\$8.13	\$8.13	\$25	\$2.07	
One-time	\$349.28	\$468.28	\$656.45	\$150.20	\$161.14	\$238.28	\$98.08

New labor rate \$88.08 per Hr.

*Pricing for equipment and licensing as 11.01.2019 and subject to change

Q&A

Contact Us at:

Information Technology Services



1600 Holloway San Francisco, CA 94132



Phone (415) 338-1420



Email / Website

service@sfsu.edu

Its.sfsu.edu